
# COMIC BOOK KILLER HINTS FILES

\*One Puzzle Per Page

#### **Table of Contents**

#### Page


- 2. Shaina/ Display Set Up Puzzle
- 3. Trivia
- 4. Sword/Comic Book Puzzle
- 5. Steph/Rescheduling for Panel Room #2
- 6. Meanwhile/Which of Knight Detective's Villains can you eliminate?
- 7. Keith/Battle Battle Bots
- 8. Trisha
- 9. Stephen/Dice Puzzle
- 10. Chris/Space Ninjas
- 11. Exciting Conclusion/Whose alibi's can you confirm?
- 12. Message on the back of the signed photo.
- 13. Message on the back of the "Do you Feel Safe" Flyer
- 14. Where is the Rook
- 15. Time Bomb






#### SHAINA/ DISPLAY SET UP PUZZLE

- 1. You have nine display sets. Only six of them will fit, so you will have three left out.
- 2. There is only one right answer. Start by placing the Harry Potter piece and then the Funko Pops piece. They both have a spot only they can go.
- 3. Marvel Comics is one of th pieces left out.










#### **TRIVIA**


- 1. All of the trivia answers can be found within the box if you don't already know the answers.
- 2. The brochure has a lot of answers in it. Be sure to read everything.
- 3. The characters also mention a few references that should help as well.





## **SWORD/COMIC BOOK PUZZLE**


- 1. You will need to have solved the trivia puzzle first.
- 2. Once you have the mini decoder sword, use it with the puzzle in the comic book.
- 3. Start by placing the tip of the sword on the 1, this will get you the letters P, A, I. Keep going to get the rest of the message.





## STEPH/RESCHEDULING FOR PANEL ROOM #2

- 1. You should read Timothy Thorn's card before doing this.
- 2. Use what Steph tells you to reschedule the guests' speaking times. Remember that Sean Stewart needs to be placed at 10:00 am so that you can get Timothy's spot in line.
- 3. Getting Started: The Blue Trooper, Tommy Franks, will stay at 5:00, but the rest of them will move around from their original time.






# MEANWHILE/WHICH OF KNIGHT DETECTIVE'S VILLAINS CAN YOU ELIMINATE?

Two villians are eliminated by what Tod Rocha tells you in the rescheduling unlock.

One Villian is eliminated by what Shaina tells you in her unlock.


One Villian is eliminated by the message in the Sword Decoder puzzle in the comic book.





### **KEITH/BATTLE BATTLE BOTS**

- 1. Complete the mini-game by moving your bot around so that the other one doesn't catch you.
- 2. You can move your bot around the edge of the field making a circle around your opponent.








#### **TRISHA**


- 1. You start with one heart, so if you get the extra heart you will be able to pass over a duplicate monster only one time before you die.
- 2. Start by going, Ghost, Water, Skull, Heart, Star. Now, keep going.
- 3. Remember, you need the key, but you also need enough water to get through two fires.








- 1. First, solve the riddle to know what number to place face up.
- 2. Once you have the number, you will place the dice so that you can see what numbers are on the sides with question marks.
- 3. You will then shift the letters backward in the alphabet using the numbers you get.







- 1. Look at the Space Ninjas's ad inside the comic book.
- 2. You are looking for two bags that will GUARANTEE Christ gets the two figures he wants.
- 3. While some bags have a chance, like bag A could have a 5oz figure and an 8 oz figure in it. It could also have a 6 oz figure and a 7 oz figure in it. So, bag A would not work.





## EXCITING CONCLUSION/WHOSE ALIBI'S CAN YOU CONFIRM?

Someone is eliminated as a suspect in Chris' unlock. Chris mentions, "Yeah, there was this annoying guy who came by shortly after we opened at 8:00. He was in here flirting for more than half an hour. The dude didn't even play any games. He was too busy hitting on any woman in cosplay."

Someone - is eliminated as a suspect in Elias' unlock. Elias mentions, "Oh yeah, you were wanting to know if I saw anyone dressed as The Rook this morning. Let me think about it. I remember there was a girl cosplaying as The Rook. She came in for the 10:00 battles and left around 11:00."


Someone - is eliminated as a suspect in Stephen's unlock. Stephen mentions, "Yep, here's one. came by about 8:20 this morning."

Someone - is eliminated as a suspect in Chris' unlock. Chris mentions, "One guy kept talking a lot about his cosplay after I complimented it. That was from 10:15 to 10:45. How do I know? Because the dude talked for that long about himself, his cosplay, his cats, you name it, and I must have checked my watch about a hundred times hoping he would take the hint."

Someone - is eliminated as a suspect in Chris' unlock. Chris mentions, "Oh, and there was a person before that that I thought was The Rook, but then I realized it was Crow Lad since he had a big feather in the middle of his head. I only know that because my kid watches a ton of Miss Kitty."

## MESSAGE ON THE BACK OF THE SIGNED PHOTO.


- 1. Use this puzzle with the comic book.
- 2. Look at the speech bubbles in the comic book. The message gives you the speech bubble to look at and then the letter to use from that babble.
- 3. Example: So for the first one, you would go to the fifth speech bubble and take the sixth letter, which is the setter S. The message you get will start with "Skip..."






## MESSAGE ON THE BACK OF THE "DO YOU FEEL SAFE" FLYER

- 1. Note that the answer to this puzzle will not make sense at first since you will need to use the answer from the speech bubble puzzle first. Use the back of the security badge with the back of the flyer.
- 2. The message on the back of the flyer has some words in italics. Find the code word on the badge to fill in the blanks.
- 3. The first one you get will be Super Saiyan









### WHERE IS THE ROOK

- 1. You will need to have solved all other puzzles first.
- 2. Remember that the villain thinks you are Knight Detective. So, use that logic







#### TIME BOMB

- 1. There are two parts to this puzzle. First, figure out what numbers are used.

  Remember that the killer thinks he is the Rook. These numbers can be found in the comic book and in three of the suspect interviews.
- 2. Second, once you have the correct numbers, you will need to put them in the right order using what is told to you in the comic book.
- 3. The Rook's "real" name is Samuel Nightwood

